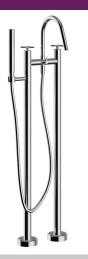
## TSACC171

### SALCOMBE Tap Range Salcombe Floor Standing BSM Chrome




| Specification                     |                                   |  |  |  |  |
|-----------------------------------|-----------------------------------|--|--|--|--|
| Product Type:                     | Bathroom Tap                      |  |  |  |  |
| Main Construction Material:       | Brass                             |  |  |  |  |
| Mount Type:                       | Floor                             |  |  |  |  |
| Handle Type:                      | Crosshead                         |  |  |  |  |
| Connection Inlet:                 | 3/4" BSP                          |  |  |  |  |
| Connection Outlet:                | Flow Straightener                 |  |  |  |  |
| Number of Tap Holes:              | 2                                 |  |  |  |  |
| Valve/Cartridge Type:             | 3/4" Ceramic DiscValve            |  |  |  |  |
| Plumbing System Requirements:     | Suitable for all plumbing systems |  |  |  |  |
| Minimum Dynamic Pressure (bar):   | 0.5 bar                           |  |  |  |  |
| Maximum Dynamic Pressure (bar):   | 5 bar                             |  |  |  |  |
| Maximum Hot Water Temperature °C: | 65°C                              |  |  |  |  |
| Maximum Static Pressure (bar):    | 10 bar                            |  |  |  |  |
| Flow Type:                        | Single Flow                       |  |  |  |  |
| Isolation Included:               | No                                |  |  |  |  |

#### Features:

- Compatible with low pressure water systems, optimised for UK market
- Quarter turn ceramic discs for smooth operation and added durability
- Available in a selection of finishes

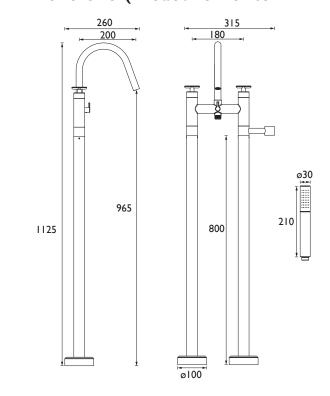
**Product Certifications:** 

### Dimensions (measurements in mm)



#### Additional Information:

• Handset holder can be placed either side of the tap



| Flow Rates (I/min)          |      |      |      |      |      |      |  |  |
|-----------------------------|------|------|------|------|------|------|--|--|
| System Pressure (bar)       | 0.5  | I    | 2    | 3    | 4    | 5    |  |  |
| Through Bath Filler (mixed) | 12.8 | 19.1 | 25.2 | 31.4 | 36.3 | 40.5 |  |  |
| Through Handset (mixed)     | 6.4  | 9.8  | 14.5 | 17.9 | 21.5 | 23.7 |  |  |

HER ITAGE®

BATHROOMS

D2

# TECHNICAL DATA SHEET

